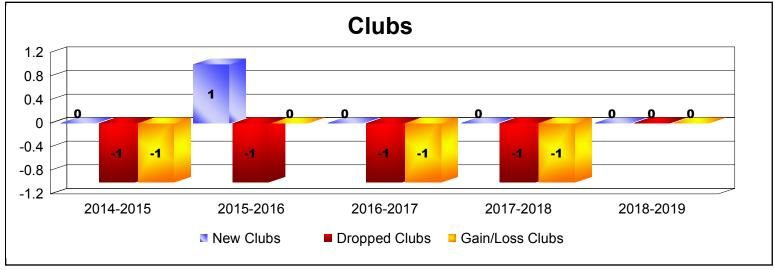
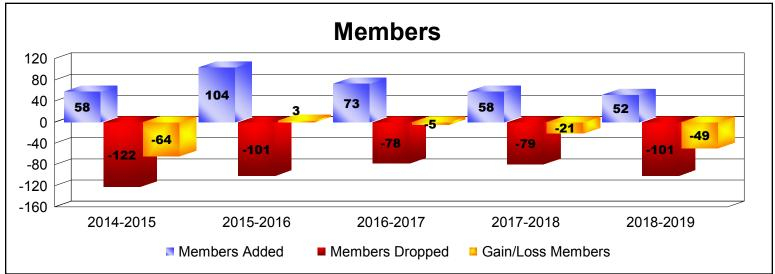
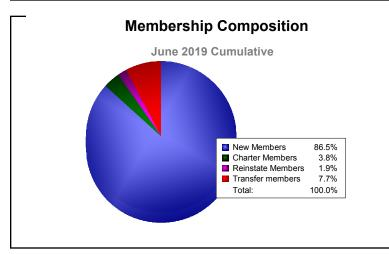
District 38 L

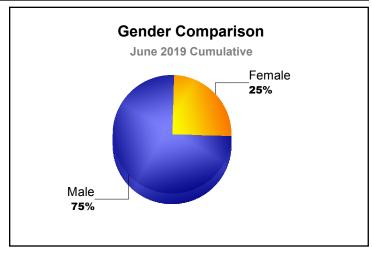
As of June 2019 Cumulative

Year	New Clubs	Dropped Clubs	Gain/ Loss Clubs	New Members	Charter Members	Reinstate Members	Transfer Members	Total Member Added	Total Members Dropped	Gain/ Loss Members
2014-2015	0	-1	-1	53	0	1	4	58	-122	-64
2015-2016	1	-1	0	71	24	3	6	104	-101	3
2016-2017	0	-1	-1	71	0	2	0	73	-78	-5
2017-2018	0	-1	-1	56	0	2	0	58	-79	-21
2018-2019	0	0	0	45	2	1	4	52	-101	-49
Average	0	-1	-1	59	5	2	3	69	-96	-27









MBR0065 Page 1 of 1 10/3/2019 3:11:32PM